

Positive Pressure Manifold for SPE



· Positive Pressure Manifold 48, 96, 144

A96 Positive Pressure Manifold for A96 well plates

Arrayed in the 8 x 12 micro-plate pattern.

48 Positive Pressure Manifold

A 48 Positive Pressure Manifold can accommodate 1 - 48 columns, of 1cc, 3cc or 6cc columns.

Positive Pressure Solid Phase Extraction:

SPE cartridge are used in a broad variety of labs, hospitals and toxicology service labs performing medico legal drug testing, CRO's for bio analytical / bio equivalence studies and food contaminants testing labs.

The manual process is very labor intensive and makes operators prone to RSI. Human errors lead to lower TAT, more repeat tests and therefore higher costs and overall lowered lab efficiency. Moreover, operators are exposed to hazardous solvents posing health risks.

144 positive pressure processor for solid phase extraction columns positive pressure processor for solid phase extraction columns uniform flow across all columns uniform flow across all columns high end positive pressure manifold higher pressure.

Up to 80 PSI more effective on difficult matrices such as oral fluid, viscous urines or whole blood active drying of the SPE bed to facilitate complete dryness.

Features:

- Decreased variation in column processing, improved
- analyze recovery reproducibility formatted for SPR ware
- micro particulate sorbents
- Vacuum manifolds max out at 1 atmosphere
- Further improves ruggedness of methods and produces
- more reproducible methods
- Increased flexibility in method optimization
- Manifold available in 48, 96 place formats
- Reduced run to run variability, reduced operator variability
- More reproducible methods with reduced risk of errors
- Programmable pressure profiles
- Electronic, programmable flow control
- Positive Pressure manifold provides uniform flow for all extraction steps.
- All positions are individually restricted to provide even pressure to each column.
- Even flow can be maintained if you are using one or all positions.
- Dual pressure regulators.
- Allows users to set 2 different pressures for extraction and column drying.
- Uniform drying of extraction column bed is achieved by flowing nitrogen or air at 25 psi.
- Optional Heated Manifold.

Features and Advantages

- Highly uniform flow from sample to sample for SPE, Protein
- Precipitation and Supported Liquid Extraction
- Improved reproducibility, accuracy and extraction
- efficiency, even with viscous samples
- Parallel processing for increased sample throughput
- Easy to set-up and use with just a gas source
- Universal designs accommodate all 96 well plates, or 1 mL, 3 mL and 6 mL SPE columns
- Built-in safety features ensure ease of use and safe operation

Manufacturer of Positive Pressure Manifolds Modular Rack System

By using stackable collection racks and extraction racks on the AONE'S SPE 48, 96, 144 manifold, many combinations are possibleto accommodate varying methodologies. Racks only fit the system in one direction, ensuring consistent processing throughout.

The intuitive SPE is easily incorporated into laboratory work flow. Simply stack 96 well plates and collection plates or column rack and collection racks on the platform tray using the positioning markers and slide the tray under the gasket until it hits the stop. Rocker switches pressed simultaneously on the side/front of the unit lowers the gasket and compress it onto the plates/columns.



Positive Pressure SPE Manifold

The AONE **48, 96 & 144** Positive Pressure SPE Manifold provides a means to batch process solid phase extraction columns in the 48, 96 & 144-position format. Using positive pressure to push liquid samples through SPE columns is a more efficient process than using vacuum. Positive pressure provides more even flow and flow control of liquids going through a SPE column.

Each of the **48**, **96** & **144** holes in the Processor manifold are restricted in order to maintain the manifold pressure even if all of the positions are not filled by columns. In addition there are valves located on top of the manifold that shut off individual rows of 12. With no column in place, there is approximately 0.75 +/- .05 scfh of flow through a hole at 25 psig. The principle of the restrictor manifold design is discussed in the following diagrams

Positive Pressure control "with flow restrictors"

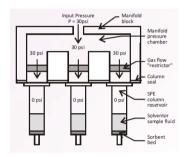


Fig. A: Initial state. Manifold pressure builds to controller set pressure. The effect of the restrictors is minimal in limiting flow from manifold to column reservoir. Reservoirs start at Atmospheric pressure.

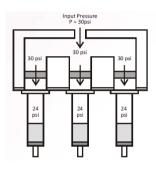


Fig. B: Shortly after the initial state, the pressure builds in the column reservoir due to the fluid being held up by the flow characteristics of the column sorbent bed. Restriction still has minimal effect. Eventually the pressure builds enough to overcome the fluid flow resistance and the fluid begins to pass through the sorbent bed.

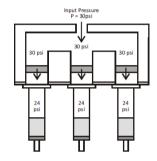


Fig. C: Depending on flow characteristics of column sorbent bed, pressure in column reservoir stabilizes...

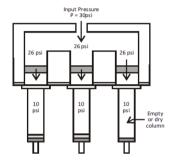


Fig. D: When fluid passes through (one or more columns) completely, and there is minimal pressure drop across the column bed, the effect of the restrictor is maximized. The restrictor becomes the primary flow inhibitor of the gas as it passes through the column to the atmosphere.

The AONE column racks interface to several collection tube racks which are also in **the 48, 96 & 144** position formats. Depending upon the volume of the effluent, the appropriate collection rack can be selected from the ancillary products available with the Pressure Processor.

The processor collection tube racks are optimally designed for **75mm or 125mm** high collection tubes. Ancillary collection racks are available to accommodate common collection tube sizes. (**Auto sampler vial racks**, **10x75**, **12x75**, **16 x 100 and 16x125**).

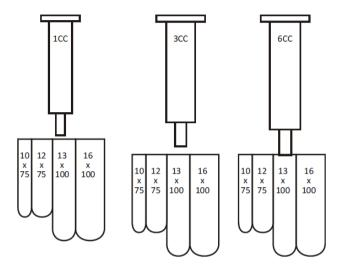
The waste bin and tube racks are physically keyed to the Platform by three elevated pins on the platform that recess into the bottom of the rack. When installed appropriately, the racks should sit level on the platform.

AONE 48, 96 & 144 column racks are keyed to the collection racks so that sample position is preserved throughout the SPE sequence. The column rack is then positioned directly on top of the waste bin or collection tray. Note that when appropriately placed, the stack should sit level on the platform. For each extraction step, slide the platform toward the back until it stops on the guides.

All collection racks are compatible with the system 48, 96 & 144 sample concentrator, allowing for samples to be placed in the concentrator without the timely transfer of samples from rack to rack.



Standard SPE Column & Collection Tube Combinations (Choose Tube & Rack Size)



COLUMN COMPRESSION & DECOMPRESSION


The Processor is designed to accept up to 48, 96 &144 columns installed in the column rack. Because of the unique manifold design, each column will be pressurized to the same level even if columns are omitted. Refer to "Manifold Operation" in the following section.

Assemble the appropriate collection rack and SPE column rack and position the assembly on the System 48 Pressure Processor slide platform. Slide the platform to the rear of the processor until it reaches the stop locating it under the manifold.

The two blue push buttons used to activate the compression mechanism are located on opposite sides of the front panel. Both push buttons must be pressed at the exact same time to open or close the compression mechanism. Activate the column compression mechanism by depressing the push buttons until the manifold has stopped moving (2 to 3 seconds). If you let go too soon the manifold mechanism will automatically open. This is a safety feature designed to keep your hands clear of moving parts during the compression and decompression cycle.

Decompression of the rack assembly is activated similarly. Both push buttons must be depressed simultaneously until the manifold has stopped moving. Slide the rack assembly forward until it reaches the stop and proceed with the next step of the SPE method.

The compression speed is pre-set and is not adjustable. The pressure applied to the compression system is pre-set and is not adjustable.





Test Tube Rack

SPE Column Rack stand



Solid Phase Extraction is today's chosen method of sample Preparation across all Bio-Analytical and Bio-Equivalence Studies Laboratories and even Food Assay Laboratories, Toxicological Testing Laboratories. Modular rack design, allowing quick interchangeability between 1 ml, 3 ml and 6 ml columns, eluting into 12 x 75 mm, 13 x 100 mm, and 16 x 100 mm test-tube racks respectively.

Several Techniques of speeding the Sample Preparation work have been designed and implemented, however the Positive Pressure Manifold for Solid Phase Extraction remains unmatched is speed, uniformity ,ease of operation and convenience to the user Improved Processing of Viscous Samples: Our machine is capable of processing analytic samples with varying viscosities by allowing for gas pressures of 30 psi and providing a greater motive force for the samples. Based on the sample viscosity, the applied pressure can be easily adjusted using the dual pressure regulators on the front of the machine to provide smooth flow response and control.

SPE Sample processing by positive pressure significantly improves the flow of viscous samples like plasma/serum through SPE packed bed by providing highly uniform flow from tube to tube which will ultimately improve the reproducibility of analyses SPE recoveries

SPE MANIFOLD POSITIVE PRESSURE 144 POSITION

- Dual setting allow users to set different pressure for extraction and column drying.
- 2 Collection Rack for specific test tubes size
- Includes waste reservoir with stopcock assembly to allow for direct drainage of waste.
- Single switch raises and lowers the sample racks and creates an airtight seal.
- · Waste bin rack with 2 waste bin inserts
- 12 x 75mm tube collection rack (Same Rack computable to 144 N2 Evaporator)
- · Wiki pressure gauges for high & Low Pressure
- Positive Pressure manifold provides uniform flow for all extraction steps.
- · Allows users to set 2 different pressures for extraction and column drying.
- · Uniform drying of extraction column bed is achieved by flow flowing nitrogen or air at 25 psi.

Including Accessories

Description	Qty.	
Main SPE Instrument	01	
Test Tube Rack	01	
SPE Column Rack stand	01	
Collection Test Tube	01	
SPE Cartridge 1cc/ 1mg HLB 100/Pkt	01	
Waste Collection bin	01	
Tubing & Connector	01	
1 year Warranty Card	01	
User Guide	01	









